



Program Outline

RapidSHIP products are estimated to ship 10 business days or less from the morning the order is received and confirmed. Linear rows will ship 10 business days or less from the day the layout drawings are approved. Orders confirmed and layouts approved after 12:00 p.m. Eastern Time are estimated to ship 10 days or less from the following business morning. All incoming orders must be clearly marked "RapidSHIP". Orders not marked so will not qualify for RapidSHIP processing. Please refer to complete program Terms & Conditions (page 4) for details and restrictions.

Applicable Products

The products and options shown below and on the following page qualify for the Day-O-Lite RapidSHIP program. Simply configure a catalog number using any of the options below and your order will qualify for RapidSHIP processing. Please refer to the individual product specification sheets at www.dayolite.com for further details about each product.



The Profile 24 and 44 architectural linear product lines shown below are DLC listed in any almost any configuration. Specify as a Direct or Direct/Indirect suspended or wall mount system in any optic, color temperature, length, mounting or finish option. 0-10V dimming and EPC emergency battery pack options also qualify. Visit www.dayolite.com for individual specification sheets that detail specific DLC lumen packages.

Profile 24 Linear











MODEL	PRFL	MODEL	WPPL
STYLE	24 = 2 3/4" wide 44 = 4" wide	STYLE	2 = 2" Aperature
DISTRIBUTION	D = Direct DI = Direct/Indirect	DISTRIBUTION	D = Direct
OPTICS	FL = Flush Opal Acrylic (snap-in) DL = Drop Lens (snap-in) SI = Satin Ice Acrylic (lay-in)	OPTICS	SI = Satin Ice Acrylic (lay-in)
ССТ	30 = 3000K 35 = 3500K 40 = 4000K	ССТ	30 = 3000K 35 = 3500K 40 = 4000K
LUMENS	LO = Low Output SO = Standard Output HO = High Output	LUMENS	LO = Low Output SO = Standard Output HO = High Output
LENGTH	4 = 4' Nominal 8 = 8 'Nominal	LENGTH	Any length by feet
MOUNTING	AC = Aircraft Cable (48") G = 15/16" Grid	MOUNTING	G = 15/16" Grid MG = 9/16" Mini Grid SG = 9/16" Slot Grid
FINISH	WM = Wall Mount W = White	FINISH	W = White
OPTIONS	DIM10 = 0-10V Dimming 1% EPC4 = 4W Emergency Battery LDE1 = Lutron EcoSystem 1%	OPTIONS	DIM10 = 0-10V Dimming 1% EPC4 = 4W Emergency Battery LDE1 = Lutron EcoSystem 1% LDE5 = Lutron EcoSystem 5%
QUANTITIES	LDE5 = Lutron EcoSystem 5% 400' Continuous Row Max	QUANTITIES	400' Continuous Row Max

For actual Profile & WPPL-2 dimensions, lumens and mounting options see page 3. Lead times for Lutron driver options will vary. Consult factory for leadtimes.













Program Outline

RapidSHIP products are estimated to ship 10 business days or less from the morning the order is received and confirmed. Linear rows will ship 10 business days or less from the day the layout drawings are approved. Orders confirmed and layouts approved after 12:00 p.m. Eastern Time are estimated to ship 10 days or less from the following business morning. All incoming orders must be clearly marked "RapidSHIP". Orders not marked so will not qualify for RapidSHIP processing. Please refer to complete program Terms & Conditions (page 4) for details and restrictions.

Applicable Products

The products and options shown below qualify for the Day-O-Lite *RapidSHIP* program. Simply configure a catalog number using any of the options below and your order will qualify for *RapidSHIP* processing. Please refer to the individual product specification sheets at www.dayolite.com for further details about each product.



MODEL

The Harmony and NASL-2062 product lines are DLC listed in almost any configuration. Specify in any color temperature, size, mounting or finish option. 0-10V dimming and EPC emergency battery pack options also qualify. Visit www.dayolite.com for individual specification sheets that detail specific DLC lumen packages.

MODEL

Harmony Recessed Lensed Troffer



HML

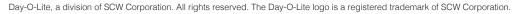
NASL-2062 Recessed Zero Plenum



NASL

STYLE	A = Angled Side Lenses	STYLE	2062
DISTRIBUTION	D = Direct	DISTRIBUTION	D = Direct
OPTICS	SI = Satin Ice Acrylic	OPTICS	WOA = White Opal Acrylic
сст	30 = 3000K 35 = 3500K 40 = 4000K	ССТ	30 = 3000K 35 = 3500K 40 = 4000K
LUMENS	LO = Low Output SO = Standard Output HO = High Output	LUMENS	LO = Low Output SO = Standard Output HO = High Output
LENGTH	22 = 2X2 14 = 1X4 24 = 2X4	LENGTH	22 = 2X2 24 = 2X4
MOUNTING	G = 15/16" Grid MG = 9/16" Mini Grid SG = 9/16" Slot Grid	MOUNTING	G = 15/16" Grid MG = 9/16" Mini Grid SG = 9/16" Slot Grid
FINISH	W = White	FINISH	W = White
OPTIONS	DIM10 = 0-10V Dimming 1% EPC5 = 5W Emergency Battery LDE1 = Lutron EcoSystem 1% LDE5 = Lutron EcoSystem 5%	OPTIONS	DIM10 = 0-10V Dimming 1% EPC5 = 5W Emergency Batter LDE1 = Lutron EcoSystem 1% LDE5 = Lutron EcoSystem 5%
QUANTITIES	50 Individual Max	QUANTITIES	50 Individual Max

For actual Harmony and NASL-2062 dimensions and lumens see page 4. Lead times for Lutron driver options will vary. Consult factory for leadtimes.













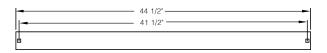


Profile Suspended Sections & Lumens

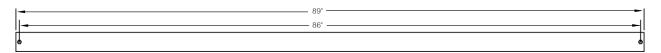
NOMINAL LENGTH	SECTIONS	ACTUAL LENGTH	SUSP. 1 O.C.	SUSP. 2 O.C.	SUSP. 3 O.C.
4'	4'	44 1/2"	41 1/2"		
8'	8'	89"	86		
12'	8'+4'	133 1/2"	86	44 1/2"	
16'	8'+8'	178"	86	89	
20'	8'+8'+4'	222 1/2"	86	89	44 1/2"

PRFL-2	4 LUMENS	LPW
LO	570/ft	115
SO	760/ft	108
НО	900/ft	100

PRFL-44	LUMENS	LPW
LO	600/ft	120
SO	800/ft	114
НО	1000/ft	111



Dimensions shown are for suspended and surface mount configurations. Fixtures are continuously illuminated along entire length. Rows are continuously illuminated and joined with included aligner bracket and hardware.



Profile Grid Ceiling Sections and Lumens

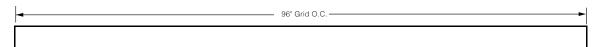
NOMINAL LENGTH	SECTIONS	GRID O.C. LENGTH
4'	4'	48"
8'	8'	96"
12'	8'+4'	144"
16'	8'+8'	192"
20'	8'+8'+4'	240"

PRFL-24	LUMENS	LPW
LO	570/ft	115
SO	760/ft	108
НО	900/ft	100

PRFL-44	LUMENS	LPW
LO	600/ft	120
SO	800/ft	114
НО	1000/ft	111




Dimensions shown are for fixtures mounted in Grid, Mini-Grid or Slot Grid ceilings. Individual fixtures and rows are continuously illuminated and joined with included aligner brackets and hardware.



WPPL-2 Grid Ceiling Mounting Options

NOMINAL LENGTH	SECTIONS	GRID O.C. LENGTH
4'	4 '	48"
8'	8'	96"
12'	8'+4'	144"
16'	8'+8'	192"
20'	8'+8'+4'	240"

WPPL-2	LUMENS	LPW
LO	390/ft	78
SO	520/ft	74
НО	650/ft	70

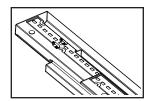


Dimensions shown are for fixtures mounted in Grid, Mini-Grid or Slot Grid ceilings. Individual fixtures and rows are continuously illuminated and joined with included aligner brackets and hardware.



Adjustable LED Tray & Housing

WPPL-2 is field adjustable to create precise, fully illuminated wall-to-wall illumination. The housing is installed first and adjusts up to 10" in length without cutting. A unique "over-under" LED/driver tray (shown) is then fitted inside and expands to fit the housing.











Day-O-Lite, a division of SCW Corporation. All rights reserved. The Day-O-Lite logo is a registered trademark of SCW Corporation.



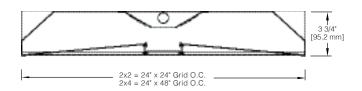


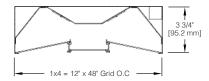
Harmony Recessed Lensed Troffers

HML-22	LUMENS	LPW
LO	2550	127
SO	3400	120
НО	4700	124

HML-24	LUMENS	LPW
LO	5100	127
SO	6800	120
НО	9400	124

HML-14	LUMENS	LPW
LO	4200	105
SO	5700	102
НО	7900	104



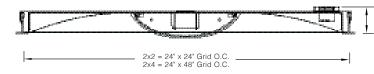


NASL-2062 Recessed Zero Plenum

HML-22	LUMENS	LPW
LO	2550	127
SO	3400	120
НО	4700	124

HML-24	LUMENS	LPW
LO	5100	127
SO	6800	120
НО	9400	124

Max Height 1 7/8" [47.6 mm]



RapidSHIP Terms & Conditions

All orders must be clearly marked "RapidSHIP". Orders not marked will not qualify for RapidSHIP processing.

All orders must ship to a single location. Drop shipments to multiple locations not allowed.

Individual products are estimated to ship 10 business days or less from the morning a clean order is received and confirmed.

Continuous linear rows are estimated to ship 10 business days or less from the day the order is confirmed and layout drawings are approved.

Products specified with Lutron drivers options may not be available within 10 days. Consult factory directly for Lutron option lead times.

Orders confirmed and layouts approved after 12:00 p.m. Eastern Time are estimated to ship 10 days or less from the following business morning.

A maximum of 50 units of individual products of the same catalog number are allowed. The maximum quantity of continuous linear product of the same catalog number is 400'. Continuos linear rows must be straight runs.

RapidSHIP processing is available for the products and options listed in this guide only. Please contact the factory or www.dayolite.com for information on Day-O-Lite's complete line of architectural luminaires.

Orders received after 3:00 p.m. Eastern Time, or on weekends or holidays will be processed the next business day. Standard shipping terms apply. Freight allowed for all orders over \$5,000. Orders subject to credit approval.

Changes or cancellations may not be made after the order has been acknowledged and released to factory.

Day-O-Lite is not responsible for elements outside its control, i.e., inclement weather, third party shipping issues or industry wide component shortages.

Visit www.dayolite.com or contact Day-O-Lite at (401) 467-8232 for additional information on RapidSHIP eligible products, as well as Day-O-Lite's complete offering of LED and fluorescent luminaires.

Terms & Conditions subject to change at the discretion of Day-O-Lite.







