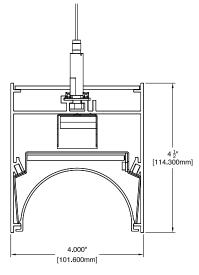
# **Quest Series** | QSTL-44-DI

Date

Project

Notes

Type Qty





## Features

Unique concave lens design.

High efficacy LEDs in 80 or 90 CRI.

Backlit lens eliminates shadowing and glare.

LED optimized optics for smooth illumination end-to-end.

Extruded aluminum housing w/welded end-plates for a seemless finish.

Programmable driver for custom lumen packages. 0-10V dimming to 1% standard.

### **Ordering Guide**

MODEL	OPTICS	сст	LUMENS <sup>2</sup>	LENGTH <sup>3</sup>	MOUNTING	FINISH	OPTIONS
QSTL-44-DI							
QSTL-44-DI Direct/Indirect	DIRECT LENS AL = Acrylic, snap-in INDIRECT LENS CA = Clear Acrylic Standard SI = Satin Ice Acrylic (lay-in) AS = Asymmetric (lay-in) CM = Collimating (lay-in) BW = Batwing (lay-in)	<b>STATIC WHITE'</b> 27 = 2700K 30 = 3000K 35 = 3500K 40 = 4000K 50 = 5000K	LO = 1155/ft (9.5W/ft, 121LPW) SO = 1540/ft (13W/ ft,118LPW) HO = 1900/ft (16.3W/ft, 116LPW) Consult factory for custom lu- men packages. All values nominal.	4 = 4 ft 6 = 6 ft 8 = 8 ft Individuals only.	AC = Aircraft Cable PD = Pendant Stem	W = White CC = Custom Color AMW = Anti-Microbial White	DIMMING DRIVERS DIM10 = 0-10V (1%) - Standard DIMSR = 0-10V (5.0%) Sensor Ready DIMST = Step Dimming (40%/100%) LUTRON™ DIMMING DRIVERS LDE1 = Hi-Lume™ 1% EcoSystem™ L3DA3W = Hi-Lume™ 1% 3-Wire EMERGENCY EMC = Emergency Circuit GTD = Generator Transfer Device EPC4 = 4W Emergency Battery Pack EPC7 = TW Emergency Battery Pack EPC10 = 10W Emergency Battery Pack EPC12 = 12W Emergency Battery Pack

<sup>1</sup> CCT @ 80+CRI, 3SDCM. For 90CRI add prefix "9"; ex: 935 = 3500K, 90CRI.

<sup>2</sup>LUMENS are preliminary. Please consult factory.

<sup>3</sup>See page 2 for actual fixture lengths and mounting locations.



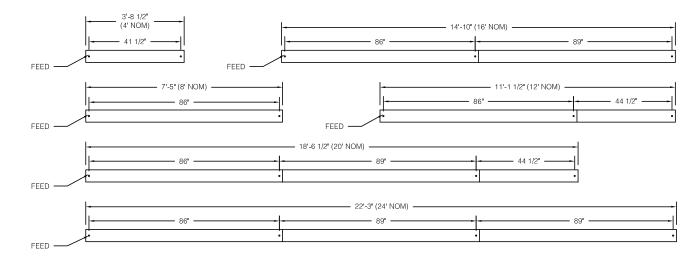


#### **Individual Fixtures & Continuous Rows**

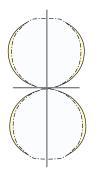
NOMINAL LENGTH	ACTUAL LENGTH			
4'	3' 8-1/2"	41 1/2"		
8'	7' 5"	86		
12'	11' 1-1/2"	86	44 1/2"	
16'	14' 10"	86	89	
20'	18' 6-1/2"	86	89	44 1/2"
24'	22' 3"	86	89	89

Individual fixtures and rows are continuously illuminated and joined with included aligner brackets and hardware. Power feed locations and mounting locations are shown below.

Continuous rows longer than 8' and patterns, including EPC/EMC and sensor locations must be approved prior to manufacturing. See below for specifying patterns.

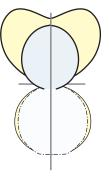


#### **Photometry**

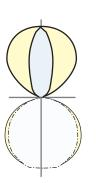


QSTL-44-DI-40-SO-4 Acrylic/Clear Lens (AL/CA)

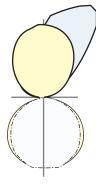
4000K CCT WATTS: 52 LUMENS: 6370 LPW: 122 Distribution: 43% Direct, 57% Indirect



QSTL-44-DI-40-SO-4 Bat Wing Lens (BW)



QSTL-44-DI-40-SO-4 Collimating Lens (CM)

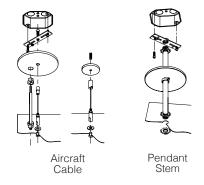


QSTL-44-DI-40-SO-4 Asymmetrical Lens (AS) 30 Degree offset

#### **Standard Suspensions**

Standard suspension options include adjustable self-locking aircraft cables (AC) and rigid pendant stems (PD). AC assembly is 48" x 1/16" with a 5" feed canopy and 2" suspension canopies. 60" 18 gauge power and 22 gauge dimming control SJT feed.

PD assemblies are 5/8" dia. (or 3/8" IP) hollow stem for power feed by others, 24" is standard. Consult factory for longer suspension lengths and other mounting options.



#### **Specifications**

CONSTRUCTION Extruded aluminum housing. 20 gauge cold rolled steel internal components.

REFLECTOR Die-formed steel finished in highly reflective baked white enamel with pre-finished reflective LED tray.

**OPTICS** LED optimized opal acrylic flush (FL) and opal acrylic drop (DL) lenses available. Diffuse Polycarbonate (DP) lay-in lens available for matching ARCL-24-D series.

LED Static white LED modules in 30/35/40 & 50K CCT, 80/90CRI. Lumen maintenance minimum L<sub>70</sub>= 50,000 hours. 3 SDCM color consistency.

**DRIVER** Standard driver is Class 2 AOC 0-10V to 1%, 120/277V input, PF > 90%, THD < 20 @ 120V. Additional dimming protocols available. All drivers prewired from factory for connection to control system (by others); field replaceable.

**MOUNTING** Standard options include adjustable self-locking aircraft cables (AC), and rigid pendant stems (PD). AC assembly is 48" x 1/16" with a 5" feed canopy and 2" suspension canopies. 18 gauge power and 22 gauge dimming control SJT feed.

FINISH Housing and components finished in baked white enamel. Canopies and pendant stems are white enamel unless otherwise specified.

**CERTIFICATION** Luminaires are cETLus listed conforming to UL STD. 1598 and certified to CSA STD C22.2 NO. 250.0. Suitable for dry & damp locations. Union Made in the United States of America. I.B.E.W. RoHS compliant. DLC V5.1 listed.

Day-O-Lite, a division of SCW Corporation. All rights reserved. The Day-O-Lite logo is a registered trademark of SCW Corporation. Day-O-Lite reserves the right to change specifications without notice for product improvement.